

Product Update: ESTER – Electrolytic Smelter

WHAT IS ESTER?

ESTER (Electrolytic SmelTER) is a special-purpose adaptation of the general-purpose fluid flow and heat transfer code PHOENICS, developed specifically for the simulation of multi-anode electrolytic smelters of the Hall-cell type. It uses a variant of the standard PHOENICS pre- and post-processors for data input and graphical display.

ESTER enables the user fully to represent the smelter in 3-D taking into account all major features of its design:

- any number of anodes in any arrangement;
- the frozen electrolyte around the edge of the cell;
- distortion of the metal-electrolyte interface due to pressure differences and due to vertical Lorentz forces;
- erosion of the anode undersides to follow the shape of the metal-electrolyte interface; and
- current generation due to the motion of the metal the induced current;

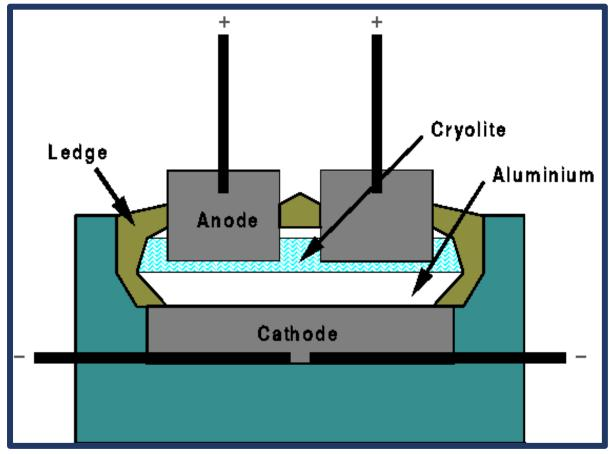


Figure 1: Cross-section of an alumina reduction cell – schematic drawing

Concentration Heat and Momentum Limited (CHAM), Bakery House, 40 High Street, Wimbledon, London SW19 5AU, UK Telephone: 020 8947 7651 Fax: 020 8879 3497 E-mail: <u>rhinocfd@cham.co.uk</u>, Web site: <u>http://www.cham.co.uk</u>

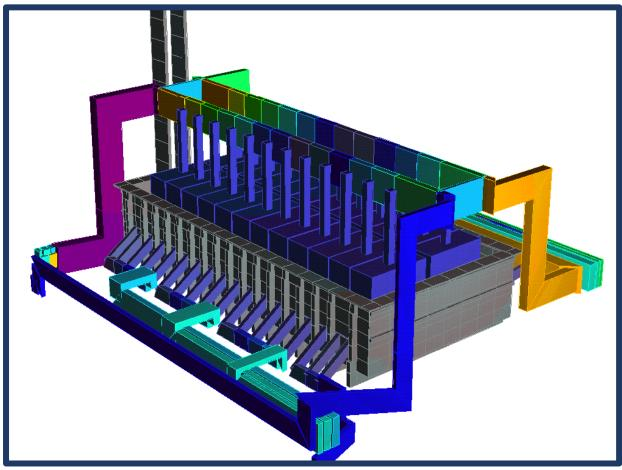


Figure 2: Simulation model of a reduction cell

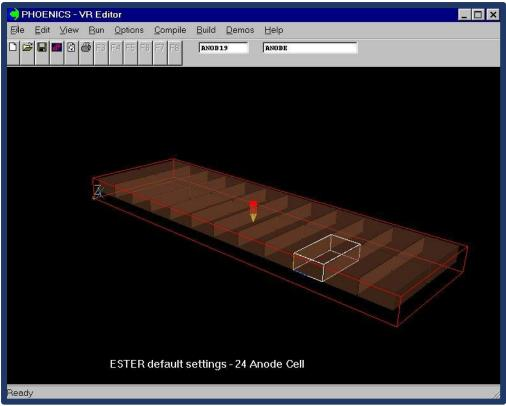
- three components of metal velocity;
- three components of electrolyte velocity;
- pressure;
- the gas fraction under the anodes, and the inter-anode gaps; and
- electric potential distribution.

Based on these, it deduces:

- height of the metal-electrolyte interface, height of the electrolyte free surface; and
- electric current distribution, and induced currents. These, together with given magnetic fields, are used to compute the Lorentz forces which drive the flow.

ESTER has further extensions, which include:

- thermal calculations, including the formation of freeze;
- calculation of aluminium oxide concentration in the electrolyte;
- interface to magnetic field calculation programs;
- interface to programs which can update the anode potentials and the cathode currents.





C PHOENICS - VR Viewer													
<u>Eile E</u> dit	⊻iew	<u>R</u> un	<u>O</u> ptions	Compile	Build	Demos	<u>H</u> elp						
BZ												Probe	e value
1.024E-03												-4.383	
8.867E-04												Avera	ige value
7.496E-04 6.126E-04												-3.370	E-08
4.755E-04													
3.385E-04													
2.014E-04					1		1	1			1		
6.438E-05													
-2.097E-04				-									
-3.468E-04													
4.838E-04													
-6.209E-04 -7.579E-04													
-8.950E-04													
	×.								1				
			ESTER	default s	etting	IS - 24 A	node	Cell					
					, in the second s	8. ⁻							
Readv													

ESTER Default settings – 24-anode cell

For further details, click on http://www.cham.co.uk/phoenics/d_polis/d_info/ester.htm Or contact <u>Sales@cham.co.uk</u>

Pictures courtesy of VAW Aluminium-Technologie GmbH