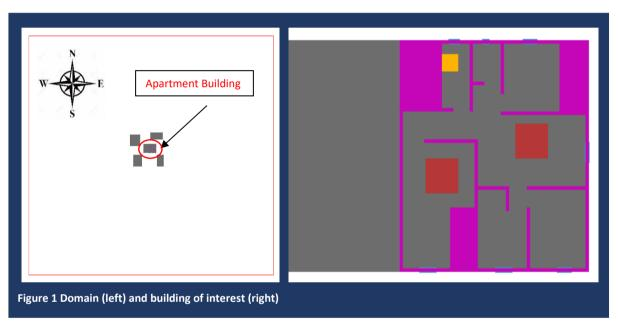


PHOENICS Case Study: HVAC

External Flow and Natural Ventilation Modelling of an Apartment

This report describes how PHOENICS environmental flow solver FLAIR-EFS can be used to model both external flow and natural ventilation of a building. FLAIR-EFS is specifically designed to model flows dependant on wind, terrain and built environments.

In this particular the flow is driven by wind which affects the flow around a group of buildings, one of which has an apartment located on the top floor. This problem serves as a demonstration of the capabilities of FLAIR-EFS for a type of application defined by CHAM agents, Shanghai Feiyi, and used for training purposes.



CFD Model and Setup

Figure 1 shows several buildings at the centre of the domain. The central building contains an apartment on the top floor which will be the subject of study. The apartment has several open windows which allow air to flow through the building.

There are two locations where there are assumed to be groups of people (red boxes) and one location where there is a refrigerator (yellow box), all of which act as sources of heat. The windows and people are specified using domain material blockages. The people are a source of heat and humidity.

A hybrid differencing scheme is used to solve for pressure, momentum, temperature and relative humidity. The heat intensity/apparent temperature is calculated using the formula

$$HI(AT) = T_a + 0.33e - 0.7w.s - 4$$

where

 T_a = Dry bulb temperature (C)

e = Water vapour pressure (hPa)

w.s = Wind speed (m/s)

The vapour pressure, e, is calculated from the temperature, T_a , and relative humidity, r.h, using the equation

$$e = \frac{r.h}{100} \times 6.105 \exp\left(\frac{17.27T_a}{237.7 + T_a}\right)$$

where

r.h = Relative Humidity (%)

Specifications

Domain: 363m x 353m x 128m

• Wind speed: 5*m/s*, Wind direction: N

• Relative Humidity: 70%

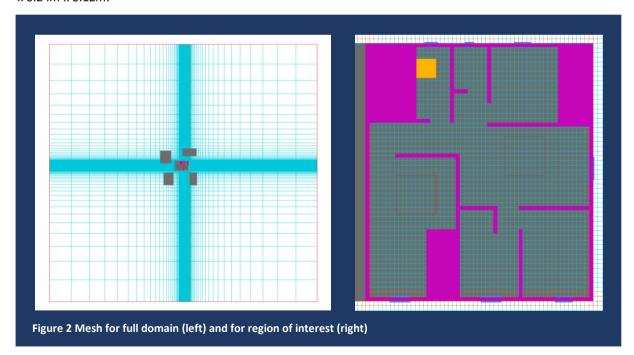
Ceiling heat source: 415W/m²

People heat source: 500W, People humidity source: 4×10⁻⁵kg/s

• Refrigerator heat source: 500W

Mesh

Figure 2 shows the mesh used for the full domain and also for the "region of interest", which spans the apartment. The domain is discretised with a $112 \times 110 \times 88$ grid which is refined towards the region of interest, which has a uniform 55 x 55 x 325 Cartesian grid. This gives a uniform grid in this region with cells of size $0.21m \times 0.24m \times 0.12m$.



Results

The results show how the air flows around the building and enters the apartment through the north windows and exits through the east and south windows at a height of 1.5m above the floor of the apartment.

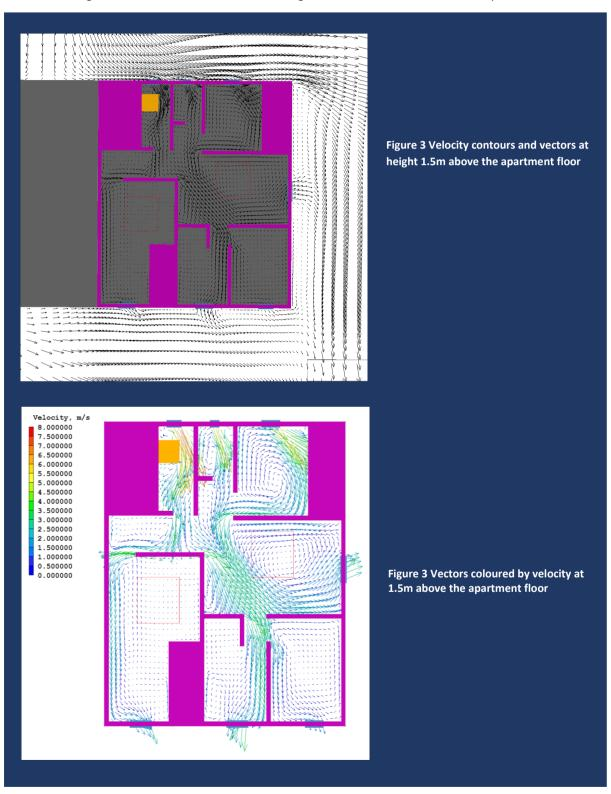
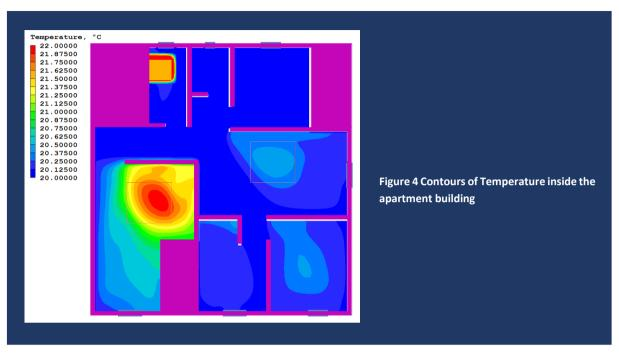


Figure 3 shows vectors inside the apartment, coloured by velocity. Again, we see that the flow enters the apartment through the north windows and exits at the east and south windows highlighting several regions of re-circulating air.



Error! Reference source not found. shows the temperature distribution at 1.5*m* above floor level inside the apartment. The warmer areas are where there is a combination of proximity to heat source and lack of flow movement. When warmer air inside the apartment is recirculated, we see higher temperature areas.

Average Temperature: 20.3 °C

Figure 5 shows the contours of heat intensity at height 1.5*m* above the floor level inside the apartment. We can see that it differs from **Error! Reference source not found.** as the velocity of the flow lowers the heat intensity. The warm region around the refrigerator is no longer as pronounced due to velocity. The average heat intensity is higher due to the relative humidity.

Average heat intensity: 20.8 °C

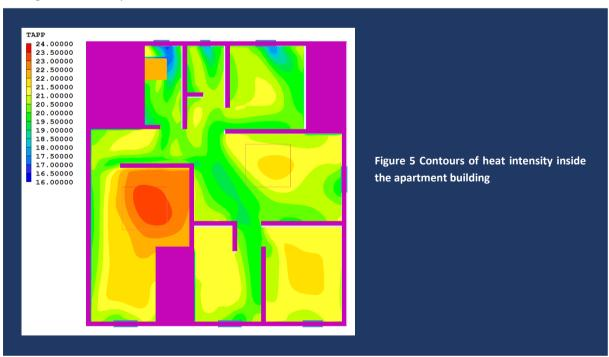
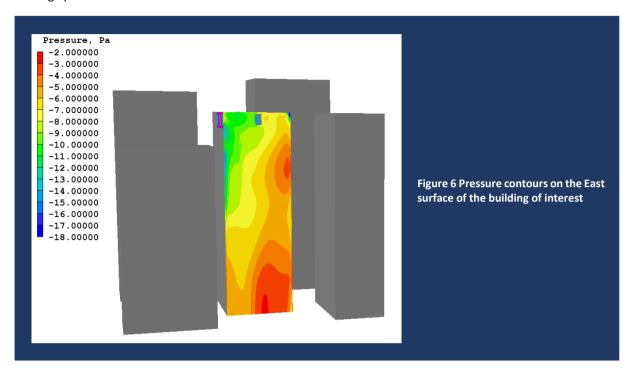


Figure 7 shows the distribution of pressure on the East facing wall of the building of interest. There are lower pressures at the edges of the building where the velocity accelerates around the corners.

Average pressure: -6.31 Pa



Observations

The purpose of this example was to show how the low-cost FLAIR-EFS sub-set of CHAM's PHOENICS-FLAIR software can be used to simulate natural ventilation in an apartment in conjunction with the external wind. The FLAIR-EFS "region of interest" is used to concentrate the mesh within the apartment.

Examples of velocity-vector plots and contour plots of temperature, heat intensity and pressure are presented.